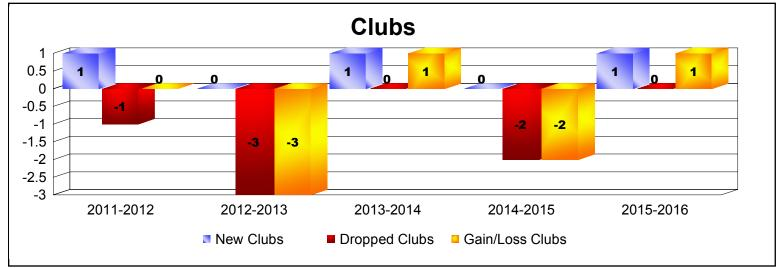
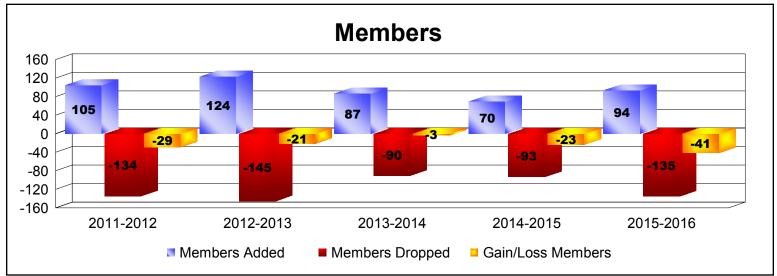
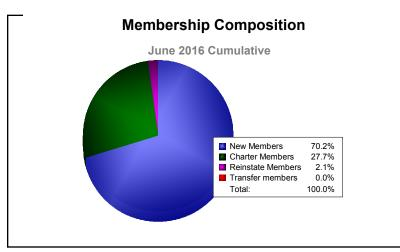
District 7 O

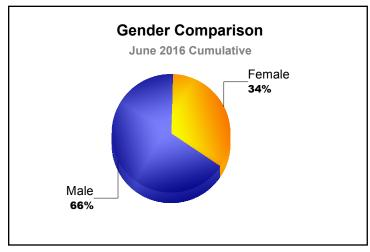
As of June 2016 Cumulative

Year	New Clubs	Dropped Clubs	Gain/ Loss Clubs	New Members	Charter Members	Reinstate Members	Transfer Members	Total Member Added	Total Members Dropped	Gain/ Loss Members
2011-2012	1	-1	0	58	37	5	5	105	-134	-29
2012-2013	0	-3	-3	94	19	4	7	124	-145	-21
2013-2014	1	0	1	58	24	2	3	87	-90	-3
2014-2015	0	-2	-2	62	1	3	4	70	-93	-23
2015-2016	1	0	1	66	26	2	0	94	-135	-41
Average	1	-1	-1	68	21	3	4	96	-119	-23









MBR0065 Page 1 of 1 9/15/2016 10:45:52AM